## Occupational Therapist Role in Geriatric Community Rehab Services

David Lau 2015 IOTC 4S2-2

#### **Self Introduction**

- Registered OT (Hong Kong)
- Certified Vitalstim Provider
- Dementia Care Mapping (Basic Mapper)
- Master of Social Sciences in Behavioural Health (HKU)
- Professional Diploma in Primary Health Care (CUHK)

# Goal of OT To enable people to participate in the activities of everyday life (WFOT, 2014)



## Service models for elderly care

- Institutionalisation
- Community Based

## Professionals in community services

- Doctors
- Nurses
- Social Worker
- Occupational Therapist
- Physical Therapist
- Supporting staff

## What is OT usually doing?

- Assessment
  - General condition
  - Physical
  - Cognitive
  - Socia
  - Environmental
  - Community
  - Aids
  - Daily function assessment

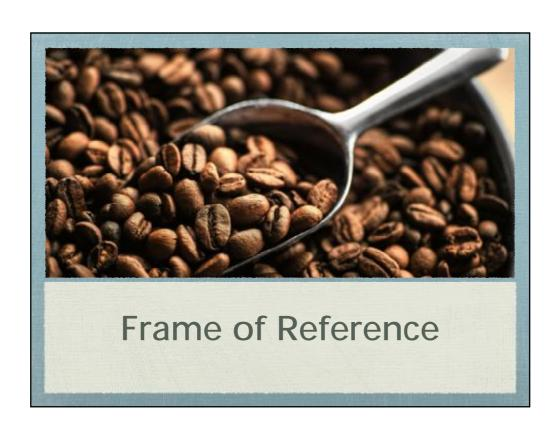


## What is OT usually doing?

- Planning & Implementation
  - Cognitive Rehabilitation
  - Daily Function Training
  - Home Modification
  - Aid Prescription
  - Referral



## What is OT usually doing? Sustainability Case conference Liaise with other professionals & agency



## Person Environment Occupation (PEO Model)


- Person:
  - Physical health
  - Cognitive health
  - Social health

## Person Environment Occupation (PEO Model)

- Environment:
  - Lightning
  - Ventilation
  - Safety
  - Interaction with surroundings

## Person Environment Occupation (PEO Model)

- Occupation
  - Life role
  - Interest
  - Activity

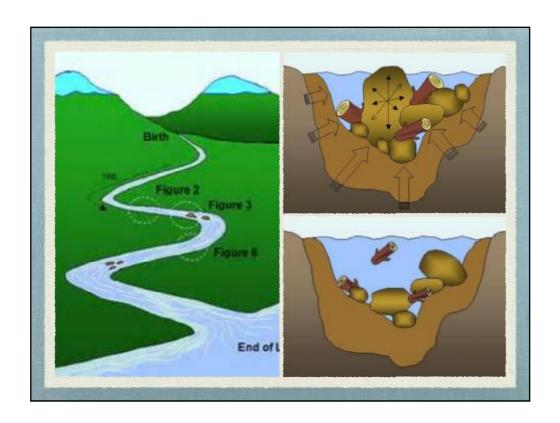


#### Characteristic of elderly in Hong Kong

- Body
- Good endurance
- Do not voice out sickness easily
- Still engage in work
- Mind
- High level of resilience
- Relative good support from siblings
- Spirit
- Tends to feel negative about future life
- One of the highest suicidal rate in the world

#### Life flow and overall occupation

- Elderly would express a lot of their lives history in the past and little about the present.
- Concerning with future (The sea), they may not be willing to share / discuss due to the cultural issue
- Cueing cards / picture of river should be prepared as most of them are illiterate



### Rocks

- Tends to express physical barriers
  - Joint pain
  - Visual deficits and other sensory deficits
  - Lack of community access
  - Lose of spouse / lack of support

### River walls and floors

- Supportive network
  - Family
  - NGO services (Meals on wheel, escort...)
  - Housing
  - Community environment
  - Neighbor support

#### Driftwood

- Support from Government
- Awareness of citizen towards elderly rights
- · Filial piety of Chinese people
- Resilience

#### How KAWA model facilitate process

- In daily practices, many assessment tools are being used:
  - Berg balance scale
  - Lawton iADL
  - Barthel index
  - MMSE
  - GDS
  - **–** ..

#### How KAWA model facilitate process

- But when if an elderly has a specific conditions, e.g. dementia?
- By using KAWA model, emphasis can be understood prior to assessment.
- In this case, more time and resources allocate to the management of cognitive aspect
- More clear profile of elderly can be identified